How to order Tetra GSSI AR-DV1/DV10.

1. First of all, access the URL below

https://www.aordirect.jp/

2. If you see this [Worldshopping], click "close".



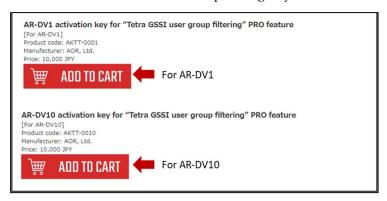
3. At the bottom of this page, click the link of [AR-DV1/DV-10 TETRA···.]

Attention Foreign Customers:
To purchase the TETRA GSSI PRO feature activation key online, please visit this page! Click the link

4. Scroll to the bottom of the page.



4. Click "ADD TO CART" corresponding to your receiver.



5. You will see the following page. Please check that your order is correct.

Then click the Cart button at the bottom right.



6. The following page. This page is where you enter your personal information as described below. (Only the name, and e-mail is required.)

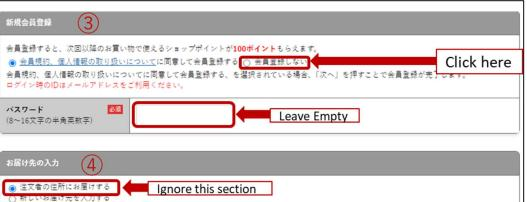




① Ignore this section.



② Full out as described.



③ Make sure to click the selection button on the right.



⑤ Ignore this section



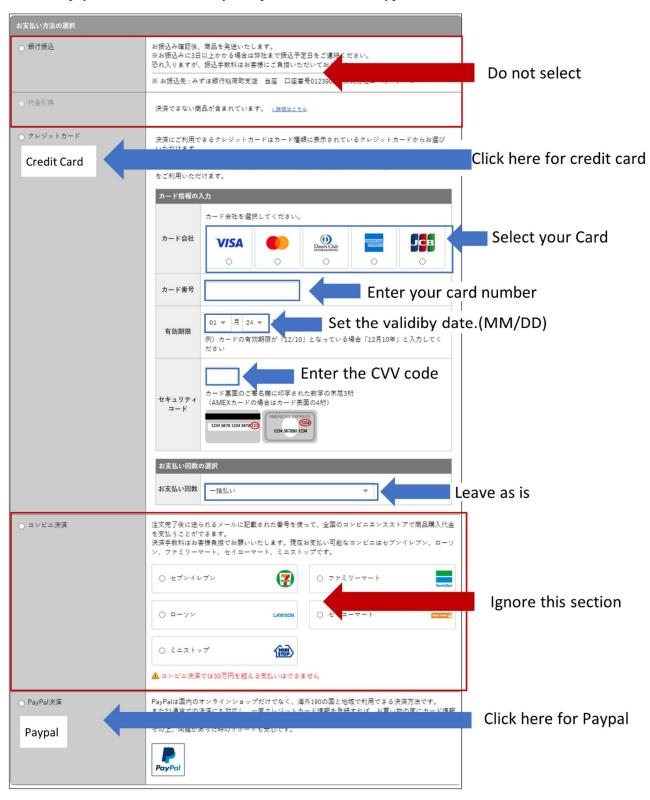
⑥Fill in your receiver's serial number.

7. At the bottom of this page, click this black button to go next.

個人情報の取り扱いについてに同意の上、次へ進んでください。



8. Choose the payment method. We only accept Credit Card or Paypal.



9. Leave this selection as is.



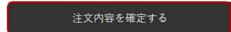
10. At the bottom of this page, click this black button to go next.



11. Check your order details.



12. At the bottom of this page, click the following button to confirm your order and you will be automatically redirected to the credit card or Paypal payment procedure page.



13. After the payment procedure is complete, the following order summary page will be displayed, and you should have received an e-mail from shopmaster@aordirect.jp.



15. If you chose to print the order details, click the print button at the bottom of the page:

